MCUBE-XXX LED EXTENDED DESTINATION CUBE

Ĉ

DESTINATION-BASED

Long life, solid state LED's with a 100,000 hour rated life. Accepts existing signals over the MilCRO COMM link. This is a three sided display giving you 180° viewing. The unit is also equipped with an arrival gong, and destination tones. The programming is dip switch selectable.

TYPICAL APPLICATIONS:

Hall / Destination Display
 180° Viewing Angle

FEATURES:

- > 2" 3" characters (front view)
- >180° viewing angle lantern
- > 1 year factory warranty
- > Includes speaker for tones
- > MICRO COMM input
- Optional destination voice card
 + additional cost,
- Note: When adding voice board, this will include our 9SPKRASY03 SPEAKER

METAL:

- 70100067 (Applied Mounting)70100152 (Surface Mount)
- COLORS AVAILABLE:
- Red
- Green
- Amber
- Blue
- White

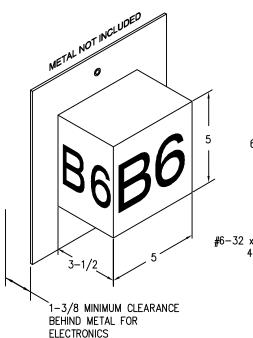


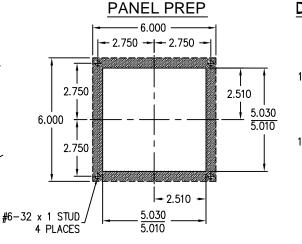
C.E. Electronics, Ltd. (UK) P.O. Box 1679 Marlow, Bucks SL7 3ZG, UK p: +44 (0) 1628 487633 www.ceelectronics.co.uk

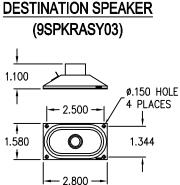


C.E. Electronics, Inc. 2107 Industrial Drive Bryan, OH 43506 PH (419) 636-6705 FX (419) 636-2516 www.ceelectronics.com









MCUBE

LED EXTENDED DESTINATION CUBE

Long life, solid state LED's with a 100,000 hour rated life. Accepts existing signals over the MICRO COMM link. This is a three sided display giving you 180° viewing. The unit is also equipped with an arrival speaker and destination tones. The programming is dip switch selectable.

Typical Applications

- Hall/Destination Display
- 180° Viewing Angle

Features:

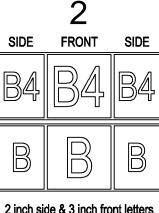
- 2 Inch 3 Inch characters (Front View)
- 180° viewing angle lantem
- 1 year factory warranty
- Includes Speaker for tones
- MICRO COMM input
- Optional destination voice card additional cost Note: when adding voice board, this will include our 9SPKRASY03 SPEAKER

TO ORDER: - SPECIFY MCUBE - X X X

"1" = 3 Inch	
"2" = 3 Inch / 2 Inch	
"3" = 2 Inch	
Destination Color:	
"R" = Red	
"G" = Green	
"B" = Blue	
"W" = White	
"A" = Amber	
"BLANK" = No Voice	
"D" = Destination Voice w/	/Speaker

1 side front side

> 3 inch letters INSIDE PN-11100173 OUTSIDE PN-11100214

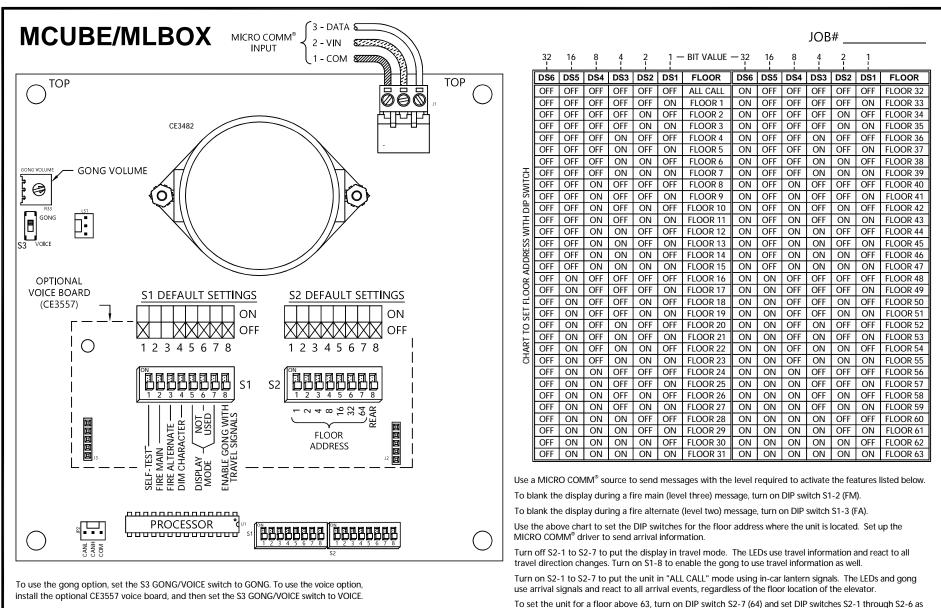


nch side & 3 inch front letters INSIDE PN-11100201 OUTSIDE PN-11100211 3 side front side B4 B4 B4 B B B

2 inch letters INSIDE PN-11100202 OUTSIDE PN-11100212

NOTE: Lead times vary and characters need to be specified.

~ Some features may not be available for your system. Please check with your manufacture or engineering for special features. ~



Turn on S1-5 to show the floor character instead of arrival arrows.

NOTE: MUST BE USED WITH A CLASS 2 POWER SUPPLY

CODE VERSION

BOARD VERSION CE3482

51-5	S1-7	DISPLAY MODE
OFF	OFF	SHOW ARROWS
OFF	ON	SHOW CHARACTER
ON	OFF	SHOW BOTH
ON	ON	SHOW NEITHER

date drawn: 08/18/10	DRAWN BY: DAC	REQUESTED BY: TC		vc.
BOARD NUMBER: 3482	LAST DATE REVISED: 04/20/23	APPROVED BY:	Bryan, Ohio 43506 (419) 636-6705	
CUBE DISPLAY WITH MICRO COMM® INPUT		DWG. NO. MCUBE_01	REV: H	

shown on the chart, subtracting 64 from the desired floor number. For example, to set the unit for floor 75,

To use the display as a rear unit, turn on DIP switch S2-8 (REAR). NOTE: The MICRO COMM[®] source must send the MC2000 data stream to use this feature. Call Tech Support at 419-636-6705 for more information.

turn on DIP switch S2-7 and set DIP switches S2-1 to S2-6 for floor 11 (75 - 64 = 11).

